PRICES - EQUIPMENT - TECHNICAL SPECIFICATIONS

Effective from 1st July 2024 2024 Model Year (B0) Version 1





NEW PEUGEOT 5008EXPLORE THE RANGE

STANDARD SPECIFICATION

Safety & Security

- ABS (Anti-lock Braking System) with EBFD (Electronic Brake Force Distribution) and EBA (Emergency Brake Assist)
- Post Collision Safety Brake (PCSB)
- Airbags: Adaptive Driver and Front Passenger Airbags (includes passenger airbag manual deactivation function)
- Airbags: Driver and Front Passenger and Row 2 Passengers
 Side Airbags
- Airbags: Curtain Airbags for Occupants in Rows 1, 2 & 3
- Alarm Perimeter, Volumetric and Anti-lift Detection (option to subscribe to Connected Alarm Services) – Thatcham Category 1
- · Automatic Door Locking when moving off
- · Automatic Hazard Light Activation upon heavy brake application
- Child Locking Functionality on Rear Doors manual activation
- Deadlocking
- Exterior Door Lock (Passenger Door)
- · Electronic Code Immobiliser Thatcham Category 1
- Electric Parking Brake
- Hill Assist
- · Laminated Windscreen
- Dynamic Stability Control (DSC) and Anti Slip Regulation (ASR)
- Front Optimised Safety Headrests and Rear Retractable Headrests (x3), Height-adjustable

- Seatbelts front and Row 2 outer seats with pyrotechnic pretensioners and force limiters
- Seatbelts central seat in Row 2 with 3-point seatbelt
- Seatbelts unfastened on the move with audible and visual alert for Front and Row 2 and Row 3 seats
- Front Passenger Seat Detection
- Isofix Child Seat Fittings (x2) Row 2 Outer Seats,
 Zipped Cover
- PEUGEOT SOS & Assistance
- · Front and Rear Disc Brakes
- Isofix Child Seat Fittings (x2) Outer Rear Seats,
 Zipped Cover
- · Programmable Cruise Control and Speed Limiter
- Driver Attention Alert (DAA3)
- Lane Keeping Assist (LKA)
- Speed Limit & Traffic Sign Recognition and Recommendation
- Seatbelt Unfastened on the Move with audible and visual alert for front and rear seats
- Puncture Repair Kit includes 12V Compressor, Sealant and Storage Box
- Locking Wheel Nuts
- Tyre Under-inflation Monitoring and Detection (indirect)
- Exterior Temperature Indicator with Ice Warning
- AVAS: Acoustic Vehicle Alerting System. Generates a sound when travelling at low speed, audible outside the vehicle for pedestrian safety



NEW PEUGEOT 5008 EXPLORE THE RANGE

STANDARD SPECIFICATION

Comfort & Convenience

- · Air Conditioning
- Cabin (HE) High Efficiency Filter (removes up to 92% of particles & 98% of mould & bacteria)
- Quick Launch Cabin Heating/Cooling Function also linked to heated steering wheel and heated and ventilated seats when specified
- Cabin Thermal Pre-conditioning activated in vehicle or via remote services (ELECTRIC & PLUG-IN HYBRID)
- PEUGEOT Open & Go (Proximity Keyless Entry with Push Button Start)
- · Electric Windows Front & Rear with 'one touch'
- Electric Power Steering with Reach and Rake Manually Adjustable Steering Column
- · Rear Parking Sensors
- Rear Wipers
- Reversing Camera with Camera Washing Function
- · Acoustic Windscreen
- Flat Blade Wipers with 'Magic Wash' Integrated Nozzles
- Dark Tinted Privacy Glass for Rear Doors, Tailgate and Quarter Windows
- Door Mirrors Electric Adjustment, Heated, Power Folding,
 Welcome Lighting and Integrated LED Indicators
- Tri-Zone Climate Control with Rear Air Vents and Additional Rear Blower
- · Electrochrome Rear View Mirror
- Electric Parking Brake
- Multifunction Trip Computer

- · PEUGEOT i-Cockpit®:
- 21" HD Panoramic Curved Display Incorporating Instrument Panel and Touchscreen with 3-Colour Themes
- Compact Split Leather Multifunction Steering Wheel with Gloss Black and Satin Chrome Detailing
- · 'Arch' Design Central Console with Storage
- Grab handles (x4), Dampened and Retractable
- Tailgate with Heated Rear Window
- Driving Mode Selector with Configurable Ambient Lighting –
 Eco / Normal / Sport
- Central Front Armrest with Ventilated Storage
 Compartment and LED Lighting
- Manual Gear Changes via Steering Mounted Paddles (HYBRID & PLUG-IN HYBRID)
- Enhanced 3 Stage Regenerative Braking via Steering Wheel Mounted Paddles (ELECTRIC only)
- Enhanced Regenerative Braking via B Mode on e-Toggle Gear Selector (PLUG-IN HYBRID only)
- 11kW Tri-phase On-board Charger (ELECTRIC only)
- 3.7kW Single-phase On-board Charger (PLUG-IN HYBRID only)
- Mode 3 Type 2 Cable for Wall Box Charging (ELECTRIC only)
- Mode 2 Cable for Domestic Socket Charging (PLUG-IN HYBRID)
- 2x Keys (Lock, Unlock, Boot Release Functions with Concealed Key)
- 3x 12V Sockets (Cabin Front & Rear and Boot All Compatible with Tyre Inflation Compressor)
- Remote Charge Management via MyPEUGEOT App (ELECTRIC & PLUG-IN HYBRID)



NEW PEUGEOT 5008EXPLORE THE RANGE

STANDARD SPECIFICATION

Exterior Features

- 19" Diamond-Cut Alloy Wheels with 'Star' Centre Cap Featuring PEUGEOT Shield
- · Body Coloured Front Grille
- · Body Coloured Rear Spoiler
- Body Coloured Exterior Door Handles
- · Roofline, Lower Front Bumper and Rear Bumper Trims in Meteor Grey
- · Gloss Black Roof Rails
- '5008' Model Designation Badges Front and Rear in Basalt Grey
- 'HYBRID' Rear Badging in Basalt Grey (HYBRID only)
- 'Plug-in' Rear Badging in Basalt Grey (PLUG-IN HYBRID only)
- · Metallic Paint Ingaro Blue
- · 'Orbital' Black Door Mirrors
- · Gloss Black B-Pillar
- Gloss Black Connecting Strip Between Rear Lights
- · Lower Door Claddings & Wheel Arch Protection

Lighting and Visibility

- Automatic Headlamp Activation
- Automatic Windscreen Wiper Activation with Interval Wiping Intensity Control
- LED Exterior Lighting
- · Eco LED Headlights
- PEUGEOT '3-Claw' Signature Front and Rear Daytime Running Lights (DRLS)

Interior Features

- · Driver Pedals with Aluminium Finish
- Driver Footrest
- · Textile Decor for Dashboard, Door Panels and Central Console Arch
- · 'e-Toggle' Compact Gear Selector Mounted on Dashboard
- 8-Colour Ambient Lighting (under panoramic display)
- LED Front and Rear Roof Lighting
- LED Footwell Lighting
- LED Illuminated Driver and Passenger Concealed Sunvisor Mirrors
- · LED Boot Lighting
- · Glasses Storage Box, Roof Mounted
- Glovebox with LED Lighting
- 2nd Row Seats with 60/40 Base and 40/20/40 Folding Backrest and 'Easy Access' to 3rd Row (2nd Row Seats Manual Sliding, Tilting & Backrest Reclining)
- 3rd Row Seats With One-piece Fixed Base and 50/50 Folding Backrest
- Interior Door Handles with Chrome Finish
- Dynamic Front Seats, Height Adjustable, with Fabric and Leather Effect Trim
- Boot with Under-floor Storage and with 4x Luggage Tie-down Rings and 2x Bag Hooks
- Boot with Roll-up Awning
- Interior Ambience 'Mistral' Black Pillars and Headlining

In Car Entertainment

- PEUGEOT i-Connect® Advanced
- HD Fully Customisable Touch Screen
- Connected Navigation with 'over the air' map updates
- DAB (Digital Audio Broadcasting) Radio
- AM/FM bi-tuner
- Wireless MirrorScreen (Apple Car Play & Android Auto)
- Bluetooth with Two Microphones (connect up to 2 phones)
- Natural Voice Recognition
- Driver Profile Setting (up to 8 available)
- USB-C Sockets (1x Data/Charge at Front & 2x Charge at Rear)
- 6 Speakers (2 front tweeters, 2 front door speakers & 2 rear door speakers)
- Customisable Virtual 'i-Toggle' Display (10 i-Toggles available plus Home button)
- Smartphone Wireless Charger
 (15 Watts) with status light and ambient lighting

NEW PEUGEOT 5008STANDARD EQUIPMENT BY VERSION

ALLURE

AVAILABLE WITH ELECTRIC, PLUG-IN HYBRID & HYBRID POWERTRAINS

SAFETY AND SECURITY

- Advanced Emergency Braking System with Radar (AEBS3) providing night detection of pedestrians and cyclists
- PEUGEOT SOS & Assistance

COMFORT & CONVENIENCE

- 21" HD panoramic curved display incorporating instrument panel and touchscreen
- Tri-Zone Climate Control with rear air vents and additional rear blower
- Dark Tinted Rear Side and Tailgate Window
- Electric Folding Door Mirrors
- · Electrochrome Rear View Mirror
- Rear Parking Sensors
- · Reversing Camera with wash system
- PEUGEOT e-Remote Control* vehicle charging and cabin pre-conditioning (ELECTRIC & PLUG-IN HYBRID)
- · Drive Mode Selector
- PEUGEOT Open & Go (keyless entry with 'proximity' locking and unlocking)

INTERIOR FEATURES

- 'Graphene' carbon effect dashboard and front door panel 'alcove' decor
- Ambient lighting linked to Drive Mode
- Centre console with open storage place & twin cup holders
- · 'Dynamic' front seats
- Seating: 'Uziris' & 'Irize' embossed fabric with Quartz stitching and leather effect trim
- · Driver pedals with aluminium finish

LIGHTING AND VISIBILITY

- ECO LED Headlights and front and rear signature daytime running lights
- PEUGEOT '3-claw' signature front and rear daytime running lights (DRLs)

EXTERIOR FEATURES

- 19" 'FUJI' diamond cut alloy wheels (ELECTRIC & PLUG-IN HYBRID)
- 19" 'YARI' diamond cut alloy wheels (HYBRID)
- · Front grille with body-coloured accents
- Roofline, lower front bumper and rear bumper trims in Meteor Grey
- · Gloss black roof rails

IN CAR ENTERTAINMENT

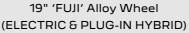
- PEUGEOT i-CONNECT® Advanced*[^]
- Connected Navigation with TomTom Live Updates δ
 Speedcam alerts (6mths)*^ δ Over the air' map updates
- Voice recognition with "OK PEUGEOT" command using natural language
- HD fully customisable touch screen
- DAB (Digital Audio Broadcasting) Radio
- AM/FM bi-tuner
- Wireless MirrorScreen (Apple Car Play & Android Auto)
- Bluetooth with two microphones (connect up to 2 phones)
- Driver profile setting (up to 8 available)
- USB-C Sockets (1x Data/Charge at Front & 2x Charge at Rear)
- 6 Speakers (2 front tweeters, 2 front door speakers & 2 rear door speakers)
- Customisable Virtual 'i-Toggle' display
- Smartphone Wireless Charger (15 Watts) with status light and ambient lighting





19" 'YARI' Alloy Wheel

(HYBRID)







^{*} Additional terms and conditions apply to connected services, including customer acceptance of location sharing prior to activation.

[^] Subject to subscription – for renewal, terms and conditions, and any other details about Connected services, visit: https://services-store.peugeot.co.uk

^{*}The e-Remote Control service is only available via the MyPEUGEOT app, and required to subscribe to the service (free of charge)

NEW PEUGEOT 5008 STANDARD EQUIPMENT BY VERSION

GT

AVAILABLE WITH ELECTRIC, PLUG-IN HYBRID & HYBRID POWERTRAINS

Allure Specification +

SAFETY AND SECURITY

· Adaptive Cruise Control with 'Stop & Go'

COMFORT & CONVENIENCE

- · Front Parking Sensors
- Compact Heated Multifunction Steering Wheel Finished in Full Grain Leather with 'Iced Clay' Stitching, Gloss Black and Satin Chrome Detailing & 'GT' Badge
- Handsfree Smart Electric Tailgate (foot operated)
- · Manual Window Blinds for 2nd Row

INTERIOR FEATURES

- Stainless Steel 'PEUGEOT' Door Sill Trims
- Aluminium Printed Dashboard & Front Door Panel 'Alcove' Decor
- · 8-Colour Extended Ambient Lighting
- Centre Console with Closed Storage Place & Twin Cup Holders
- Frameless Electrochrome Rear View Mirror
- · Lumbar Driver Seat Manual Adjustment
- Heated Front Seats
- · Alcantara® with Leather Effect Seat Trim
- Luxury Front and Rear Carpet Mats with 'Iced Clay' Stitching and 'GT' Logo
- 2nd Row Central Armrest with Two Cupholders and Smartphone Holder

EXTERIOR FEATURES

- · 'Black Diamond' Roof and Rear Spoiler
- 'Gloss Black' Lower Door Claddings (ELECTRIC only)
- Widened Wheel Arches (ELECTRIC & PLUG-IN HYBRID)
- 20" 'Yosemite' Diamond Cut Alloy Wheels (ELECTRIC & PLUG-IN HYBRID)
- · PEUGEOT Shield On Front Wings

EXTERIOR LIGHTING AND VISIBILITY

- Pixel LED Technology Headlights with Adaptive High Beam Assist
- Full 3D LED Rear Lights with PEUGEOT 'Claw effect' Daytime Running Light Signature





19" 'YARI' Alloy Wheel

(HYBRID)







^{*} Additional terms and conditions apply to connected services, including customer acceptance of location sharing prior to activation.

[^] Subject to subscription – for renewal, terms and conditions, and any other details about Connected services, visit: https://services-store.peugeot.co.uk

NEW PEUGEOT 5008PRICE LIST

	Engine	Fuel	HP	Titre Code	CO₂ g/km*	Basic MRRP	VAT (£)	Total MRRP	On The Road Costs	On The Road MRRP**	P11D Value (£)	Electric Range	2024/25 BIK %
	ELECTRIC 73kWh 210	Electric	210	1PPFSZRFCFTXA0B0 (GB) 1PPFSZRFCFT0A0B0 (NI)	0	39,662.50	7,932.50	47,595.00	955.00	48,550.00	48,495.00	311	2
	PLUG-IN HYBRID 195 e-DSC7	Alternative Fuel – Electric/Petrol	195	1PPFSZRQ97TXA0B0 (GB) 1PPFSZRQ97T0A0B0 (NI)	23	35,329.17	7,065.83	42,395.00	955.00	43,350.00	43,295.00	48 (EAER)	8
ALLURE	HYBRID 136 e-DSC6 6-speed Dual Shift Clutch Automatic Transmission	Alternative Fuel – Petrol/Hybrid	136	1PPFSZRJH7TXA0B0 (GB) 1PPFSZRJH7T0A0B0 (NI)	130	30,162.50	6,032.50	36,195.00	1,165.00	37,360.00	37,095.00	-	31
	ELECTRIC 73kWh 210	Electric	210	1PPFSZTFCFTXA0B0 (GB) 1PPFSZTFCFT0A0B0 (NI)	0	42,829.17	8,565.83	51,395.00	955.00	52,350.00	52,295.00	310	2
	PLUG-IN HYBRID 195 e-DSC7	Alternative Fuel – Electric/Petrol	195	1PPFSZTQ97TXA0B0 (GB) 1PPFSZTQ97T0A0B0 (NI)	23	38,495.83	7,699.17	46,195.00	955.00	47,150.00	47,095.00	48 (EAER)	8
GT	HYBRID 136 e-DSC6 6-speed Dual Shift Clutch Automatic Transmission	Alternative Fuel – Petrol/Hybrid	136	1PPFSZTJH7TXA0B0 (GB) 1PPFSZTJH7T0A0B0 (NI)	131	33,037.50	6,607.50	39,645.00	1,215.00	40,860.00	40,545.00	_	31

CO₂ figures, P11D values, BIK% and MRRP pricing shown above are for a standard vehicle without any additional optional equipment. CO₂ figures are used to calculate Vehicle Excise Duty (VED) for the first registration of the vehicle as well as EAER range data and RDE2 compliance for BIK%. The addition of optional extras could increase the certified CO₂ emission output or modify the EAER range. This in turn may affect the amount of VED payable upon registration, and, for company car drivers, the amount of Benefit in Kind (BIK) tax payable.

*For further information on CO₂ and pricing for vehicles with optional equipment, please visit www.peugeot.co.uk and configure your chosen vehicle with your preferred options.
>>PLUG-IN HYBRID Electric Vehicle Range (EAER) for standard specification without factory fitted options. Factory fitted options may reduce electric vehicle range

Figures shown are for comparison purposes and should only be compared to the fuel consumption and CO₂ values of other cars tested to the same technical standard.

The fuel consumption achieved, and CO_2 produced, in real world conditions will depend upon a number of factors including, but not limited to: the accessories fitted (pre and post registration); variations in weather; driving styles and vehicle load. The WLTP (Worldwide Harmonised Light Vehicles Test Procedure) is used to measure fuel consumption and CO2 figures.**On the Road' MRRP includes registration plates and delivery to retailer (including VAT), 12 months' Vehicle Excise Duty and new vehicle registration fee of £55. Excludes fuel and insurance.

All information and prices correct at time of publication, but are subject to change at any time without prior notice (which may occur as a result of matters including, but not limited to, any changes in legislation and/or any changes by the government).



PEUGEOT i-Cockpit®



HD Panoramic Curved Display

The 21" high-definition curved display is at the heart of New 5008 Panoramic i-Cockpit®, combining the head-up digital instrument panel and central touchscreen. Cleverly mounted with ambient lighting under, it appears to 'float' above the dashboard.

This 21" panoramic screen is positioned for optimum ergonomics, slightly angled towards the driver while remaining perfectly accessible to the front passenger.

 The digital instrument panel displays all the information related to driving (speed, power meter, driving aids, energy flow, etc.) above the compact steering wheel. It is easily customisable with up to 5 different display settings. The touchscreen is accessible to both driver and passenger, and is used to access heating, navigation, media, telephone, connectivity and vehicle functions. Being fully customisable, a range of displays can be created, which are accessed with a simple swipe of the screen.

Combining the digital instrument panel and central touchscreen a truly bespoke arrangement can be created to suit the driving environment and needs of the driver and passengers.



New Compact Steering Wheel

The compact steering wheel is a key element of the PEUGEOT i-Cockpit® and has been extensively reworked to offer an even greater driving experience. It features a new modern design: the central airbag is more compact and 'isolated' from the steering wheel spokes creating a 'floating' effect similar to the panoramic display.

The controls on the new compact steering wheel are now **'tactile clicking' for optimum user ergonomics**: they automatically detect the driver's fingers and are only activated when pressed, to avoid any unintended commands.

The new PEUGEOT panoramic i-Cockpit® also introduces two **new slim and modern stalks** behind the compact steering wheel, combining elegant glossy black finishes with satin chrome accents.

On GT versions, the steering wheel is heated for enhanced comfort.

All versions are equipped with steering wheel paddles. On electric versions these are used to adjust the regenerative braking level (3 levels available), while on HYBRID & PLUG-IN HYBRID versions they are used to manually change the gears.



Virtual i-Toggles

i-Toggles are displayed on a second touchscreen below the central air vents. Each i-Toggle is a virtual shortcut button and up to 10 i-Toggles can be set to allow easy and quick access to the functions important to the individual, for example, Navigate Home, Classic FM, Heated Steering Wheel, Seat Massage.

The 'Home' shortcut is permanently displayed, followed by ten customisable shortcuts over two pages; a simple swipe moves between the pages.

PEUGEOT i-Connect® Advanced

PEUGEOT i-Connect® Advanced is our infotainment system enabling everyone to have the best from the world of smartphones and automotive. The Human-Machine Interaction (HMI) is both intuitive and responsive.

Up to 8 Driver Profiles

Up to 8 driver profiles can be set and saved for preferences of:

- · System settings: Language, Measurement units and Privacy
- · Screen configurations: especially colours, apps, screen setups, homepages
- · Audio settings and pre-sets stations
- · Vehicle settings: ambient lighting, Clean Cabin (when available), comfort features
- · Navigation: Favourite routes, POIs.



Wireless Smartphone Charger

The arch of the central console extends to a dedicated shelf under the Virtual i-Toggles for wireless phone charging.

This function lets the driver charge their smartphone up to 15 Watts by induction, simply by placing the phone on the mat. An ambient LED light illuminates the charging area.



Connected Navigation & EV Routing

The PEUGEOT i-Connect Advanced system integrates a high-performance and efficient **TomTom® connected navigation**. For optimal readability, the map can be displayed centrally or in front of the driver. Maps are updated **"over the air"** via a subscription.

The TomTom® connected navigation also provides **EV Routing function** to plan and perform the fastest and most efficient path to reach any destination, within or beyond the EV vehicle range. To minimise travel time, the system calculates the best route, analysing the charging needs according to multiple factors: distance, battery state of charge, driving speed consumption, traffic, and road type.



Wireless MirrorScreen & Dual Bluetooth

MirrorScreen function is available **wirelessly or via USB cable**.

MirrorScreen is compatible with Android Auto and Apple Car Play.

Smartphone navigation apps can be mirrored in the touchscreen or the digital instrument panel with map display.

Two devices can be connected simultaneously by Bluetooth, for phone calls or data. For optimised phone call quality, New 5008 is equipped with **two microphones**, one above each of the front occupants.

Natural Voice Recognition

The natural language voice recognition can be commanded either using **"OK PEUGEOT"** or by pressing the dedicated button on the steering wheel. Available in 22 different languages, it can be used in everyday life to improve safety and ease of use, providing access to all requests related to infotainment functions including climate control, navigation setting, radio/media setting, and phone calls.

On-board documentation is available including video tutorials to explain and demonstrate vehicle functions.

NEW PEUGEOT 5008CLASS-ABOVE DESIGN

STUNNING DESIGN

A Large 7-Seat SUV with Stylish yet Robust lines.

New 5008 displays a strong and dynamic stance, through robust SUV features and aerodynamic silhouette.

Meticulous attention to every single detail, seen in the front grille, the signature lightings and the bodywork, expresses premium sophistication.

- The PEUGEOT shield, proudly displayed in the centre of the front grill, creates a perfectly-balanced ripple-effect look, extending all the way to the iconic 3-claw Daytime Running Lights (DRL) signature.
- The front grille with bodycoloured accents and PEUGEOT shield, ensures a modern and refined look.
- The 3-claw signature Daytime Running Lights (DRL) at the front are instantly recognisable at first glance day and night.

On GT versions, the 3-claw DRL extends into the Pixel LED headlights, in a balanced and harmonious fashion

- '5008' model designation, in Basalt Grey , signs the front and rear in a subtle and elegant way.
- Technically and geometrically, the black diamond cut alloy wheels contribute to both modern styling and excellent aerodynamic performance.

On GT Electric versions, the 20" alloy wheels, with black inserts, reinforce these characteristics. The new 'star' centre cap highlights the PEUGEOT shield.

- The Gloss Black roof rails and Meteor Grey window arch trims create both strong SUV posture and dynamic silhouette.
- 7. On the rear, New 5008's **high**waistline & pronounced shoulders
 give a strong road presence.
- Full LED rear lights also display the 3-claw lighting signature. On GT, using a 3D glass blades design, the rear LED lights are visible along the rear fenders.




















NEW PEUGEOT 5008CLASS-ABOVE REFINED INTERIOR

The dynamic shape of New 5008 front seats provides not only comfort but also a **cosy wrap-around lounge feeling**, accentuated by extensive textile decor from the dashboard, to the door panels and central arch. The careful attention to detail, elaborated by the PEUGEOT shield embossed in front headrests (standard on GT) and the refined top stitching in the upholstery, is felt at every touch in the cabin.

On GT, the alcove zones of the dashboard and door panels feature a printed real aluminium decor, working in perfect harmony with the ambient lighting, bringing the cosy lounge feeling to the next level.





Ambient Lighting

On GT, the strong appeal and technological character of the i-Cockpit are enhanced by the ambient lighting:

- Across the entire width of the dashboard and front and rear door panels, reflected on an elegant aluminium trim
- Under the 21" panoramic screen reinforcing its 'floating' effect
- Under the central arch, illuminating the central console
- Along the opening sunroof (if fitted)

Drive Modes are linked to ambient lighting; changing Drive Mode will change colour theme of the screens and ambient lighting colour in the cabin. Users can choose from 8 colours of ambient lighting.



Nappa Leather Seats with Ultimate Comfort

Elevating luxury and comfort to the next level, New 5008 can be specified with optional Nappa Leather upholstery with electric seat adjustments.

On GT versions, in combination with Nappa leather, both front seats benefit from 10-way powered adjustment including lumbar support and seat cushion adjustment, massage function and heating for the rear seats. In addition adaptive bolsters are fitted to the front seats improving lateral comfort thanks to 2 pneumatic pockets located in the backrest's side bolsters. The driver and front passengers can inflate or deflate the adaptive bolsters to adjust the lateral size of their seats to suit their own body shape, or the driving conditions Adaptive bolsters can be adjusted via the touchscreen. A new 3-stage ventilation function improves driver and front passenger comfort in hot weather.

The perforated Nappa leather seats on Allure (Driver) and GT (Driver & Passenger) versions have also been awarded the AGR seal of approval (Aktion für Gesunder Rücken), a well-known German association supported by doctors and therapists promoting research into preventing backache.

Panoramic Sliding Sunroof


The Panoramic Sliding Sunroof is one of the largest in the PEUGEOT range. It lets in exceptional amount of light in the cabin and improves on-board comfort for all passengers.

PRACTICALITY WITH STYLE



Rear Seats Foldable with 40/20/40 Split

The rear seats have been designed to offer the best comfort for three passengers. The three separate backrests can be **individually folded with a 40/20/40 split**. The central backrest can be folded independently to provide a ski hatch function or for a long bulky load, while two adult passengers sit comfortably on the two outer rear seats. On GT, a **central armrest with two integrated cup-holders and smartphone holder** is integrated in the central backrest.



Quick Launch Function

When the cabin temperature is at 4° or below, a single press on the **Quick Launch** button sets the air-conditioning temperature to HIGH, turn on the Heated Steering Wheel (if fitted) and Heated Seats (if fitted), and sets the airflow to maximum level towards the feet.

When the cabin temperature is at 35° or above, pressing the button sets air-conditioning temperature to LOW, turns on the front Seat Ventilation (if fitted), sets the airflow to maximum level, towards the side and central air vents, and activates air recycling.

When cabin temperature is at 5°C to 35°C, pressing the button sets the air conditioning to 'Auto Fast' with temperature to 21°C and maximum airflow (with automatic air distribution).

Heat Pump

The heat pump system is an energy-saving air conditioning system (available as option on E-5008). When outside temperatures fall below 0°C, the Heat Pump can help save up to 40% energy when heating the cabin.

PRACTICALITY WITH STYLE



Two Comfortable Seats in Row 3

New 5008 comes as standard with 7 seats, with 2 comfortable seats in Row 3, which has 50/50 tilting backrests shaped to provide good lateral support for passengers.



Easy Access to Row 3

New 5008 boasts a unique seat movement in its segment: Row 2 seats slide and tilt forward via a simple pull of the handle at the top of the backrest, to allow for more space for passengers to put their feet down and climb up to Row 3 seats.



Tri Zone Climate Control


Special attention has been paid to Passengers in Row 2 & 3 seats. There is a second air vent to ensure optimal airflow to rear passengers, with touch-sensitive control panel for setting temperature & airflow and activating heated rear seats (if fitted).

PRACTICALITY WITH STYLE





New 5008 offers generous storage spaces throughout the cabin. Storage places include glovebox, doors, central armrest, cup holders and **glasses storage box on the roof**. New 5008 has also been designed to offer easy access to **smart storages from the front passenger seat**.



Handsfree Smart Electric Tailgate (foot operated)

Standard on GT, the Handsfree Smart Electric Tailgate can be opened and closed with a 'kicking motion' under the rear bumper. Conveniently, the tailgate can also be opened and closed using the dedicated button on the key fob or from the cabin.

SAFETY TECHNOLOGY

A host of advanced safety features are fitted on New 5008, there to support your drive, providing you with extra awareness and extra peace of mind.

Pixel LED Headlights (standard on GT)

New PEUGEOT Pixel LED headlights combine six different technologies on low beam management and high beam management, automatically adapting the headlight beams to the traffic conditions, maintaining optimal lighting without hindering other road users (such as oncoming vehicles or vehicles in front).

Low Beam Management features

(enabled when 'Adaptive Front Light System' is activated in settings)

- Static Bending Light (SBL): provides additional illumination in road curves, right or left side, up to approximately 43mph.
- Digital Bending Light (DBL): moves the intensity of low beam light distribution in the direction of the road curve, at all speeds.
- Advanced Front lighting System (AFS):
 optimises the low beam distribution, depending
 on road type (e.g. city, town, motorway, etc.),
 weather condition (e.g. dry, rainy, foggy, etc.) and
 the driving speed.

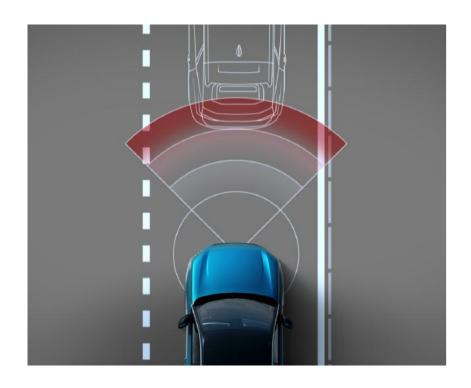
High Beam Management features

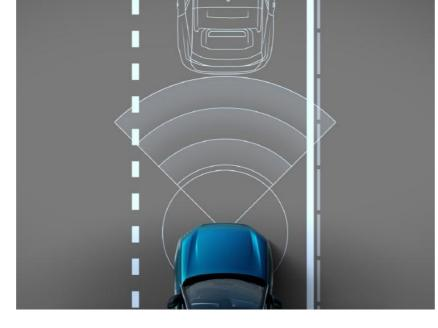
(enabled when 'Automatic High Beam System' is activated in settings)

- Glare Free High Beam (GFHB): New 5008 detects the horizontal left and right borders of vehicles ahead, considering their outside rear view mirrors, inclination when driving in curves and their dynamics. The headlights build a glare-free area around all vehicles existing inside New 5008's front illumination area, without generating glare to other road users.
- Traffic Sign Anti-Glare (TSAG): When New 5008 detects strong reflector objects, then the headlights dim down the light intensity. The intensity is regulated to a constant level during the whole detection time for a better driver comfort.
- High Beam Boost (HBB): the headlights provide additional light intensity in the centre of the high beam area when driving at higher speeds and the traffic condition allows.



SAFETY TECHNOLOGY





Active Safety Brake System

(standard on all versions)

An intelligent autonomous braking system designed to avoid a collision or limit its severity by reducing the vehicle's speed. The system starts by displaying various levels of alert (visual, sound, or vibration) to the driver, depending on the risk of collision and the alert threshold selected by the driver. If the driver does not react quickly enough, the system brakes the car automatically.

Adaptive Cruise Control with Stop & Go

(standard on GT)

The ACC Stop & Go system, which can be controlled via steering wheel mounted controls, provides two key functions:

- Automatically maintains vehicle speed at the reference speed set by the driver
- Automatically adjusts vehicle speed to keep a safe distance from the vehicle in front, in line with the distance setting selected by the driver.



Lane Keeping Assist (standard on all versions)

This system is active at speeds over 40mph. The system monitors longitudinal lane markings on the ground. If a deviation is detected across a lane marking, the driver is alerted by a flashing indicator on the instrument panel and a sound signal.


As well as identifying lane drift, Active Lane Deviation Assist sets the car back on course. As soon as the system identifies a risk of accidentally crossing one of the marking lines detected on the ground, it gradually steers the vehicle in the opposite direction to keep it in its lane. An indicator on the instrument panel flashes while this corrective action is in progress.



Extended Traffic Sign Recognition (standard on all versions)

This system recognises speed signs along with most other traffic signs and displays them on the instrument panel for the driver. This function contributes to enforcing the Highway Code as well as increasing safety.

SAFETY TECHNOLOGY



Long Range Blind Spot Monitoring (optional)

This system warns the driver of vehicles approaching rapidly from the rear in adjacent lanes (up to around 75 meters) and of the presence of a vehicle in the blind spots, using rear corner radars along with windscreen-mounted camera. This information is conveyed to the driver with a LED that lights up in the exterior door mirror on the concerned side.



Rear Cross Traffic Alert

(optional)

For safe reversing, this system warns of approaching obstacles (pedestrian, cyclist, vehicle, etc.) in the vehicle's blind spot zones using rear corner radars, when the car is in reverse gear with engine running.

At a speed of up to 5 mph, the system can detect an approaching obstacle with a detection range up to 40m.

Highway Assist 2.0

(optional via Drive Assist Pack on GT)

This system combines Adaptive Cruise Control (ACC Stop & Go), Lane Positioning Assist, Semi-Automatic Lane Change and Recommended Speed Adaptation to manage driving in semi-autonomous mode in specific conditions. The vehicle manages steering and speed.



Lane Positioning Assist

This intelligent system positions the car centrally in the lane of travel, applying left and right trajectory corrections accordingly, whilst the Adaptive Cruise Control maintains speed and distance from the traffic ahead.

Semi-Automatic Lane Change

This system assists the driver when changing lanes. This function is available at speeds between 40 mph and 110 mph and is activated when the driver turns on the indicator.

If the conditions necessary for the system to function are met, the message "OK?" is displayed in the instrument panel, accompanied by a sound signal. Once the driver presses the "OK" button on the steering wheel, semi-automatic lane change begins, the system steers the vehicle into the intended lane by small steering inputs to position it in the destination lane.

If the conditions necessary for the system to function are not met, the lines (representing the destination lane) are displayed in orange, accompanied by a sound signal. In this case, lane change manoeuvre is denied.

Recommended Speed Adaptation

This system detects the next speed limit sign, displays it in the background and proposes this new speed as **target reference speed for the ACC S&G**.

When a new speed limit is anticipated, the system displays the value and "OK?" flashes for a few seconds to offer to save it as the new speed reference. For additional safety, if rain is detected, the system offers a set speed lower than the new anticipated speed in order to adapt to the weather conditions.

Once the new speed target is accepted by the driver, by pressing the "OK" button on the steering wheel:

- If the target speed is lower than the previous one, the vehicle will slow down to the new speed at the sign.
- If the set speed is higher than the previous one, the vehicle accelerates to this new speed from the sign.

POWERTRAINS

New 5008 is built on the new **BEV-By-Design STLA Medium platform**, which is designed to deliver best-in-class electric range and energy efficiency.

Platform components, such as the cabin heating/cooling system, steering, braking assist and propulsion are designed to minimise energy consumption. Those efforts, combined with extensive use of lightweight and rigid materials, optimise vehicle range and deliver exemplary ride and handling performance.

CHOICE OF THREE ELECTRIFIED POWERTRAINS

New 5008 is available with a choice of three electrified powertrains:

- ELECTRIC 210 with 73kWh battery
- PLUG-IN HYBRID 195 e-DSC7 with 21kWh battery
- HYBRID 136 e-DSC6 with 1.2L petrol engine and an electric motor powered by a battery that charges whilst driving

ELECTRIC 210 WITH 73KWH BATTERY

Battery

The 400 V 73kWh traction battery uses Lithium-lon technology. It stores and supplies the energy required for the operation of the electric motor, air conditioning and heating. Its state of charge is represented by an indicator and a reserve power warning lamp on the instrument panel.

Electric Motor

The 210hp electric motor provides propulsion in accordance with the selected driving mode and driving conditions. It recovers energy during vehicle braking and deceleration phases. This new-generation electric motor delivers more power and a better efficiency.

Warranty

8 year/100,000 mile (For 70% of original battery capacity).

Charging

New 5008 ELECTRIC versions are fitted with a 11kW tri-phase onboard charger and supplied with Mode 3 type 2 cable for wall box charging.

- A full charge can be achieved in 7 hours when connected to a 11kW supply, or 10.5 hours with a 7kW supply.
- On a Rapid DC charger 100kW or more (up to 170kW) –
 from a dedicated public terminal, 20-80% charged in 30 minutes.
- Charging is also possible using a Domestic (AC) 2.3 kW supply from a regular 3-pin plug socket, and an accessory charging cable available via a PEUGEOT retailer. A wallbox at home or Public Charging is highly recommended for your everyday convenient charging solution.

Battery performance and durability is optimised by limiting charging to 80% of the battery capacity in daily use. The **Smart Battery Management** function is activated in the touchscreen, and the **80% charge limitation is automatically managed by the vehicle**.

Before a long trip, this function can be disabled (either in the touchscreen or in the MyPEUGEOT App) to reach 100% charge and maximum range. The 80% charging limitation reactivates automatically for the next charging session.

Smart Battery limits charging to 80% with Mode 2 or Mode 3 charging only. When charging from a DC charger public terminal, the limitation does not apply in order to maximise charge and range.



Allure Care

PEUGEOT Allure Care, a comprehensive programme dedicated to customers of the new PEUGEOT E-5008, which covers electrical and mechanical elements **up to 8 years, or 100,000 miles**, from the date of registration. It is in addition to the specific warranty offered by PEUGEOT on all its electric vehicle batteries, also lasting 8 years or 100,000 miles, to cover the entire vehicle. This makes PEUGEOT the first European brand to offer such extensive coverage on one of its models.

PEUGEOT Allure Care coverage is automatically activated for 2 years or 16,000 miles after each scheduled maintenance is carried out within the PEUGEOT-approved network.

POWERTRAINS



3 Driving Modes

New PEUGEOT 5008 features a drive mode selector on the centre console arch offering a choice of 3 driving modes; on ELECTRIC and HYBRID 136 e-DSC6 versions, these are:

- Normal: This is the default mode each time the vehicle is started.
- Eco: Offers a reduced energy consumption, reducing the performance of the heating
 and air conditioning without deactivating them and limiting power and torque. Full power
 and torque are available when the acceleration pedal is fully pressed ('kick down').
- **Sport:** Offers a more dynamic driving. Full power and torque are available.

On PLUG-IN HYBRID 195 e-DSC7 versions, the 3 driving modes are:

- HYBRID: This is the default mode each time the vehicle is started.
- ELECTRIC: Allows driving using only electrical energy. This mode is available as long as
 there is energy left in the battery. The vehicle automatically changes to 'HYBRID' mode
 when the battery gets empty.
- **Sport:** Offers a more dynamic driving. Electric power is used to supplement the petrol engine.



3 Regenerative Braking modes

The electrification of a vehicle has a real advantage over a conventional powertrain: the power flow is bidirectional. The electric motor can function both as an engine and as a generator.

When the electric motor is running in generator mode, it is able to **turn the kinetic energy into electricity to recharge the battery.** This process is called regenerative braking.

New E-5008 offers **3** regenerative braking modes, adjustable via steering wheel paddles, allowing a more or a less extensive regeneration of electricity to recharge the battery.

- Low regeneration: for sensations close to those of a combustion engine vehicle.
- Moderate regeneration: for accentuated deceleration when the accelerator pedal is released.
- Augmented regeneration: for maximum deceleration when the accelerator pedal is released, and therefore maximum regeneration. In Moderate or Augmented Regenerative Braking mode, the system automatically activates the rear brake lights when the accelerator pedal is released.



EV Services via MyPEUGEOT App (ELECTRIC & PLUG-IN HYBRID versions)

Charge Management: Control, plan, launch and check the vehicle's charge status remotely.

Cabin Pre-conditioning: Remotely plan and control the heating/ cooling of the cabin prior to departure, ensuring optimum comfort and electric range.

POWERTRAINS

PLUG-IN HYBRID 195 e-DSC7

The PLUG-IN HYBRID 195 e-DSC7 is a new generation of PLUG-IN HYBRID powertrain from STLA Medium platform. With a 21kWh battery, New 5008 PLUG-IN HYBRID 195 e-DSC7 is able to deliver

48 miles of electric range, making it an ideal solution for tackling cities, towns, Low Emission Zones in zero-emission mode with complete peace of mind.

In normal driving, the petrol engine and electric motor work together or separately, to provide maximum power and torque required, to optimise fuel consumption and electrical energy, or to charge the traction battery.

HYBRID 136 e-DSC6

HYBRID 136 e-DCS6 is a 48V HYBRID combined with an electrified 6-speed dual-clutch transmission that develops 136 hp (100 kW). It has a 0.9kWh battery located under the passenger's front seat. In urban driving, New 5008 can operate more than 50% of the time in 100% zero-emission electric mode. This significantly reduces fuel consumption and CO_2 emissions. This HYBRID technology requires no plug-in to charge the traction battery; charging during deceleration.

In normal driving, the petrol engine and electric motor work together or separately, to provide maximum power and torque required, to optimise fuel consumption and electrical energy, or to charge the traction battery.



NEW PEUGEOT 5008 CHOOSE YOUR OPTIONS (1/2)

KEY: ● STANDARD O OPTIONAL — UNAVAILABLE	OPTION CODE	ALLURE	GT	Basic RRP £ Excluding VAT	VAT @ 20%	Total RRP £ Including VAT
PAINT						
Metallic Paint – Ingaro Blue (Standard Colour)	M07K	•	•	0.00	0.00	0.00
Metallic Paint – Nera Black (M09V), Titane Grey (M01J), Cumulus Grey (M0F4), Obsession Blue (M0DP), Okenite White (M0SU)	<	0	0	625.00	125.00	750.00
SAFETY AND SECURITY						
Advanced Grip Control – 3 Driving Modes – Sand, Snow & Mud, and Hill Assist Decent Control (HADC) Includes 19" 'FUJI' alloy wheel on GT Electric versions	DX02	0	0	250.00	50.00	300.00
COMFORT AND CONVENIENCE						
Heat Pump – ELECTRIC versions only	2501	0	0	583.33	116.67	700.00
7.4 kW single-phase on-board charger – PLUG-IN HYBRID versions only	LZ02	0	0	333.33	66.67	400.00
INTERIOR FEATURES						
Nappa 'Mistral' Black Perforated Full Grain Leather Includes 'Driver & Passenger Seat Pack 11' (WAGP) - Driver: *AGR 10-way manual, Pneumatic lumbar, Powered Cushion Angle, Cushion nose adjustment, Heated - Front Passenger: 6-way manual, Heated - Row 2 Seats: Rear central armrest with two cupholders and smartphone holder - Row 3 Seats: One-piece tiltable seat (with gaz damper) + 50/50 folding backrest *AGR – Aktion für Gesunder Rücken	4HFX	0	_	1,000.00	200.00	1,200.00
Nappa 'Mistral' Black Perforated Full Grain Leather Includes 'Driver & Passenger Seat Pack 13' (WAGU) - Driver: *AGR 10-way powered, Memory, Pneumatic lumbar, Powered Cushion Angle, Cushion nose adjustment, Adjustable bolsters, Heated, Ventilated, Massage function - Passenger: *AGR 10-way powered, Pneumatic lumbar, Powered Cushion Angle, Cushion nose adjustment, Adjustable bolsters, Heated, Ventilated, Massage function - 2nd Row Seats: 2 Heated Seats, Central Armrest - 3rd Row Seats: One-piece tiltable seat (with gaz damper) + 50/50 folding backrest *AGR – Aktion für Gesunder Rücken	4HFX	-	0	1,500.00	300.00	1,800.00

NEW PEUGEOT 5008 CHOOSE YOUR OPTIONS (2/2)

KEY: ● STANDARD O OPTIONAL — UNAVAILABLE	OPTION CODE	ALLURE	GT	Basic RRP £ Excluding VAT	VAT @ 20%	Total RRP £ Including VAT
EXTERIOR FEATURES						
Panoramic Split Opening Spoiler Sunroof — tinted with one touch control, electric retractable interior blind and 8-colour ambient lighting Inner glazed dimensions: 732 mm x 1101mm (Opening glazed dimensions: 302mm x 712mm) Includes Manual window blinds for 2nd Row	OK02	0	_	791.67	158.33	950.00
Tow bar : manually retractable with 13-pin harness and TSM (trailer sway mitigation) system. Includes upgraded cooling system Available on HYBRID versions only	AQ14	0	0	500.00	100.00	600.00
Tow bar : manually retractable with 13-pin harness and TSM (trailer sway mitigation) system Available on ELECTRIC versions only	AQ05	0	0	416.67	83.33	500.00
OPTION PACKS						
360° VISION & DRIVE ASSIST PACK: Drive Assist Pack (ZVGV) - Adaptive Cruise Control with Stop & Go - Long Range Blind Spot Monitoring - Rear Cross Traffic Alert (RCTA) - PEUGEOT Smartbeam – High Beam Assist 360° Vision (1G36) – 4 exterior cameras (1x front, 1x rear & 2x door mirror), Flank Guard Protection, Front Parking Sensors, Door Mirrors with Reverse Gear indexing and Blind Spot Monitoring indicator Heated Steering Wheel (I301)	J6QT	0	_	583.33	116.67	700.00
360° VISION & DRIVE ASSIST PACK: Drive Assist Pack (ZVJF) - Driver Attention Alert (DAA3) - Long Range Blind Spot Monitoring - Rear Cross Traffic Alert (RCTA) - Highway Assist 2.0 360° Vision (1G36) – 4 exterior cameras (1x front, 1x rear & 2x door mirror), Flank Guard Protection, Door Mirrors with Reverse Gear indexing and Blind Spot Monitoring indicator	ZVJF	_	0	500.00	100.00	600.00
Panoramic Split Opening Spoiler Sunroof (OK02) — tinted with one touch control, electric retractable interior blind and 8-colour ambient lighting Inner glazed dimensions: 732 mm x 1101mm (Opening glazed dimensions: 302mm x 712mm) Brings Clean Cabin (O301) — optimised cabin air quality management system	J6JI	_	0	791.67	158.33	950.00

NEW PEUGEOT 5008PAINT & EXTERIOR STYLING

KEY: ● STANDARD O OPTIONAL - UNAVAILABLE	OPTION CODE	ALLURE	GT
METALLIC PAINT			
Ingaro Blue	M07K	•	•
Cumulus Grey	M0F4	0	0
Obsession Blue	MODP	0	0
Okenite White	MOSU	0	0
Titane Grey	мо1Ј	0	0
Nera Black	M09V	0	0
EXTERIOR STYLING			
Body Coloured Roof & Rear Spoiler	JD02	•	_
'Black Diamond' Roof & Rear Spoiler finished in Nera Black Metallic	JD20	_	•

EXTERIOR STILING			
Body Coloured Roof & Rear Spoiler	JD02	•	_
'Black Diamond' Roof & Rear Spoiler finished in Nera Black Metallic	JD20	_	•
'Orbital Gloss Black' Door Mirrors	_	•	•
'Grained Black' Lower Door Claddings & Wheel Arches	_	(HYBRID)	(HYBRID)
'Grained Black' Lower Door Claddings & Widened Wheel Arches	_	● (ELECTRIC & PLUG-IN HYBRID)	(PLUG-IN HYBRID)
'Orbital Gloss Black' Lower Door Claddings & Widened Wheel Arches	_	_	● (ELECTRIC)



Ingaro Blue Cumulus Grey Obsession Blue Okenite White Titane Grey Nera Black

NEW PEUGEOT 5008UPHOLSTERY OPTIONS

KEY: ● STANDARD O OPTIONAL — UNAVAILABLE ALLURE

UPHOLSTERY OPTIONS				
Interior Ambience	Mistral Black Premium	Mistral Black Premium	Mistral Black Executive	Mistral Black Executive
Upholstery	'Uziris' & 'Irize' embossed fabric with Quartz stitching and leather effect trim	Mistral black perforated and embossed Nappa Leather with Quartz stitching	Mistral black embossed Alcantara® with lced Clay stitching and leather effect trim	Mistral black perforated and embossed Nappa Leather with Iced Clay stitching
Trim code	W6FX	4HFX	X0FX	4HFX
Top-stitching	Quartz (light pink)	Quartz & Neutral	lced Clay (light green)	Iced Clay & Neutral
PEUGEOT Shield embossed front head restraints	_	•	•	•
Seat trim availability	•	0	•	0








ALLURE – Mistral black perforated and embossed Nappa Leather



GT – Mistral black embossed Alcantara®



GT – Mistral black perforated and embossed Nappa Leather

NEW PEUGEOT 5008 WHEELS

KEY: STANDARD OOPTIONAL -UNAVAILABLE **ALLURE** GT WHEEL DESCRIPTION 19" 'YARI' Diamond Cut Alloy Wheels (ZHQM) Star Centre Cap – Orbital Black (HYBRID 136 E-DSC6) (HYBRID 136 E-DSC6) Tyres: 225/55 R19 103V – Michelin e-Primacy Class A 19" 'FUJI' Diamond Cut Alloy Wheels (ZHQP) Star Centre Cap – Orbital Black (ELECTRIC 210HP & PLUG-IN HYBRID 195) (ELECTRIC 210HP & PLUG-IN HYBRID 195 - IN CONJUNCTION WITH OPTIONAL GRIP CONTROL ONLY) Tyres: 235/55 R19 105V Michelin e-Primacy Class A+ 20" 'YOSEMITE' Diamond Cut Alloy Wheels (ZHQS) Matt Onyx Black & Gloss Onyx Black Inserts Star Centre Cap – Orbital Black (ELECTRIC 210HP & PLUG-IN HYBRID 195) Tyres: 235/50 R20 104V Michelin e-Primacy Class A+



19" 'YARI' Alloy Wheel (HYBRID)



19" 'Fuji' Alloy Wheel (ELECTRIC & PLUG-IN HYBRID)



20" 'YOSEMITE' Alloy Wheel (ELECTRIC & PLUG-IN HYBRID)

NEW PEUGEOT 5008 EQUIPMENT (1/5)

KEY:

STANDARD

O OPTIONAL





URE	GT

- UNAVAILABLE	ALLURE	GT
SAFETY AND SECURITY		
ABS (Anti-lock Braking System) with EBD (Electronic Braking Distribution) and EBA (Emergency Braking Assistance)	•	•
Advanced Emergency Braking System with radar (AEBS3) providing night detection of pedestrians and cyclists	•	•
Post Collision Safety Brake (PCSB)	•	•
Airbags: Driver and front passenger and Row 2 passengers side airbags	•	•
Airbags: Curtain airbags for occupants of Rows 1, 2 & 3	•	•
Airbags: Curtain airbags covering heads of front occupants and heads & shoulders of rear lateral occupants	•	•
Alarm – Perimeter, Volumetric and Anti-lift detection (Option to subscribe to Connected Alarm Services) – Thatcham Category 1	•	•
Locking wheel nuts	•	•
Automatic door locking when moving off	•	•
Automatic hazard light activation upon heavy brake application	•	•
AVAS: Acoustic Vehicle Alerting System. Generates a sound when travelling at low speed, audible outside the vehicle for pedestrian safety	•	•
Child locking functionality on rear doors (manual activation)	•	•
Deadlocking	•	•
Electronic code immobiliser – Thatcham Category 1	•	•
Exterior Door Lock (Passenger Door)	•	•
Electric Parking Brake	•	•
Hill Start Assist	•	•
Advanced Grip Control – 3 Driving Modes – Sand, Snow & Mud, and Hill Assist Decent Control (HADC)	0	0
Dynamic Stability Control (DSC) and Anti Slip Regulation (ASR)	•	•

O+ Available as part of an Option Pack

 $\hbox{*} Additional\ terms\ and\ conditions\ apply\ to\ connected\ services,$ including customer acceptance of location sharing prior to activation.

 ${}^{\wedge}\mathsf{Subject}\ \mathsf{to}\ \mathsf{subscription}-\mathsf{after}\ \mathsf{you}\ \mathsf{have}\ \mathsf{taken}\ \mathsf{delivery}\ \mathsf{of}\ \mathsf{your}\ \mathsf{vehicle},$ please subscribe on: https://services-store.peugeot.co.uk/

*The e-Remote Control service is only available via the MyPEUGEOT app, and required to subscribe to the service (free of charge)





Front optimised safety headrests and rear retractable headrests (x3), height-adjustable Seatbelts – front and Row 2 outer seats with pyrotechnic pretensioners and force limiters Seatbelts – central seat in Row 2 with 3-point seatbelt Seatbelts – central seat in Row 2 with 3-point seatbelt Seatbelts – unfastened on the move with audible and visual alert for Front and Row 2 and Row 3 seats Front passenger seat detection PEUGEOT SOS 6 Assistance Front and rear disc brakes Sofix child seat fittings (x2) Row 2 outer seats, zipped cover Programmable cruise control and speed limiter — Adaptive Cruise Control with "Stop 8 Go" O+ Long Range Blind Spot Monitoring (LCA) Priver Attention Alert (RCTA) O+ O+ Highway Assist 2.0 [with Semi-Automatic Lane Change (SALC) and Recommended Speed Adaptation (A-ISA)] — O+ Lane Keeping Assist Speed limit 5 traffic sign recognition and recommendation Puncture repair kit – includes 12V compressor, sealant and storage box Tyre under-inflation monitoring and detection (indirect)	and required to substitute to the service (free of charge)	ALLONE	0,
Front optimised safety headrests and rear retractable headrests (x3), height-adjustable Seatbelts – front and Row 2 outer seats with pyrotechnic pretensioners and force limiters Seatbelts – central seat in Row 2 with 3-point seatbelt Seatbelts – central seat in Row 2 with 3-point seatbelt Seatbelts – unfastened on the move with audible and visual alert for Front and Row 2 and Row 3 seats Front passenger seat detection PEUGEOT SOS 6 Assistance Front and rear disc brakes Sofix child seat fittings (x2) Row 2 outer seats, zipped cover Programmable cruise control and speed limiter — Adaptive Cruise Control with "Stop 8 Go" O+ Long Range Blind Spot Monitoring (LCA) Priver Attention Alert (RCTA) O+ O+ Highway Assist 2.0 [with Semi-Automatic Lane Change (SALC) and Recommended Speed Adaptation (A-ISA)] — O+ Lane Keeping Assist Speed limit 5 traffic sign recognition and recommendation Puncture repair kit – includes 12V compressor, sealant and storage box Tyre under-inflation monitoring and detection (indirect)			
Seatbelts – front and Row 2 outer seats with pyrotechnic pretensioners and force limiters Seatbelts – central seat in Row 2 with 3-point seatbelt Seatbelts – unfastened on the move with audible and visual alert for Front and Row 2 and Row 3 seats Front passenger seat detection PEUGEOT SOS 6 Assistance Front and rear disc brakes Sofits child seat fittings (x2) Row 2 outer seats, zipped cover Programmable cruise control and speed limiter Adaptive Cruise Control with 'Stop 6 Go' O+ O+ O+ O+ O+ O+ O+ OH OH OH	Laminated Windscreen	•	•
Seatbelts – central seat in Row 2 with 3-point seatbelt Seatbelts – unfastened on the move with audible and visual alert for Front and Row 2 and Row 3 seats Front passenger seat detection PEUGEOT SOS 6 Assistance Front and rear disc brakes Sofix child seat fittings (x2) Row 2 outer seats, zipped cover Programmable cruise control and speed limiter Adaptive Cruise Control with 'Stop 6 Go' Chapter Cruise Control with 'Stop 6 Go' Chapter Cross Traffic Alert (RCTA) Chapter Attention Alert (DAA3) Highway Assist 2.0 (with Semi-Automatic Lane Change (SALC) and Recommended Speed Adaptation (A-ISA)) Puncture repair kit – includes 12V compressor, sealant and storage box Tyre under-inflation monitoring and detection (indirect)	Front optimised safety headrests and rear retractable headrests (x3), height-adjustable	•	•
Seatbelts — unfastened on the move with audible and visual alert for Front and Row 2 and Row 3 seats Front passenger seat detection PEUGEOT SOS & Assistance Front and rear disc brakes Sofix child seat fittings (x2) Row 2 outer seats, zipped cover Programmable cruise control and speed limiter — Adaptive Cruise Control with 'Stop & Go' Long Range Blind Spot Monitoring (LCA) — O+ Rear Cross Traffic Alert (RCTA) — O+ Driver Attention Alert (DAA3) — Highway Assist 2.0 [with Semi-Automatic Lane Change (SALC) and Recommended Speed Adaptation (A-ISA)) — O+ Lane Keeping Assist — Speed limit & traffic sign recognition and recommendation Puncture repair kit — includes 12V compressor, sealant and storage box Tyre under-inflation monitoring and detection (indirect)	Seatbelts – front and Row 2 outer seats with pyrotechnic pretensioners and force limiters	•	•
Front passenger seat detection PEUGEOT SOS 6 Assistance Front and rear disc brakes Sofix child seat fittings (x2) Row 2 outer seats, zipped cover Programmable cruise control and speed limiter Adaptive Cruise Control with 'Stop 6 Go' Chang Range Blind Spot Monitoring (LCA) Programmable struise Control with 'Stop 6 Go' Chang Range Blind Spot Monitoring (LCA) Prover Attention Alert (RCTA) Puriver Attention Alert (DAA3) Highway Assist 2.0 (with Semi-Automatic Lane Change (SALC) and Recommended Speed Adaptation (A-ISA)] Purity Assist Speed limit 6 traffic sign recognition and recommendation Puncture repair kit – includes 12V compressor, sealant and storage box Tyre under-inflation monitoring and detection (indirect)	Seatbelts – central seat in Row 2 with 3-point seatbelt	•	•
PEUGEOT SOS 6 Assistance Front and rear disc brakes Sofix child seat fittings (x2) Row 2 outer seats, zipped cover Programmable cruise control and speed limiter Adaptive Cruise Control with 'Stop 6 Go' Adaptive Cruise Control with 'Sto	Seatbelts – unfastened on the move with audible and visual alert for Front and Row 2 and Row 3 seats	•	•
Front and rear disc brakes Sofix child seat fittings (x2) Row 2 outer seats, zipped cover Programmable cruise control and speed limiter Adaptive Cruise Control with 'Stop 8 Go'	Front passenger seat detection	•	•
Isofix child seat fittings (x2) Row 2 outer seats, zipped cover Programmable cruise control and speed limiter Adaptive Cruise Control with 'Stop 6 Go' Long Range Blind Spot Monitoring (LCA) Character Cross Traffic Alert (RCTA) Character Attention Alert (DAA3) Highway Assist 2.0 [with Semi-Automatic Lane Change (SALC) and Recommended Speed Adaptation (A-ISA)] Character Keeping Assist Speed limit 6 traffic sign recognition and recommendation Puncture repair kit – includes 12V compressor, sealant and storage box Tyre under-inflation monitoring and detection (indirect)	PEUGEOT SOS & Assistance	•	•
Programmable cruise control and speed limiter Adaptive Cruise Control with 'Stop & Go' Chapter	Front and rear disc brakes	•	•
Adaptive Cruise Control with 'Stop & Go' Long Range Blind Spot Monitoring (LCA) Pear Cross Traffic Alert (RCTA) O+ O+ O+ O+ O+ O+ O+ O+ Driver Attention Alert (DAA3) Highway Assist 2.0 [with Semi-Automatic Lane Change (SALC) and Recommended Speed Adaptation (A-ISA)] Lane Keeping Assist Speed limit & traffic sign recognition and recommendation Puncture repair kit — includes 12V compressor, sealant and storage box Tyre under-inflation monitoring and detection (indirect)	Isofix child seat fittings (x2) Row 2 outer seats, zipped cover	•	•
Long Range Blind Spot Monitoring (LCA) Pear Cross Traffic Alert (RCTA) O+ O+ O+ O+ O+ O+ Driver Attention Alert (DAA3) Highway Assist 2.0 [with Semi-Automatic Lane Change (SALC) and Recommended Speed Adaptation (A-ISA)] Lane Keeping Assist Speed limit 6 traffic sign recognition and recommendation Puncture repair kit – includes 12V compressor, sealant and storage box Tyre under-inflation monitoring and detection (indirect)	Programmable cruise control and speed limiter	•	_
Rear Cross Traffic Alert (RCTA) O+ Oriver Attention Alert (DAA3) Highway Assist 2.0 [with Semi-Automatic Lane Change (SALC) and Recommended Speed Adaptation (A-ISA)] Lane Keeping Assist Speed limit & traffic sign recognition and recommendation Puncture repair kit – includes 12V compressor, sealant and storage box Tyre under-inflation monitoring and detection (indirect)	Adaptive Cruise Control with 'Stop & Go'	O+	•
Driver Attention Alert (DAA3) Highway Assist 2.0 [with Semi-Automatic Lane Change (SALC) and Recommended Speed Adaptation (A-ISA)] Lane Keeping Assist Speed limit & traffic sign recognition and recommendation Puncture repair kit — includes 12V compressor, sealant and storage box Tyre under-inflation monitoring and detection (indirect)	Long Range Blind Spot Monitoring (LCA)	O+	0+
Highway Assist 2.0 [with Semi-Automatic Lane Change (SALC) and Recommended Speed Adaptation (A-ISA)] Lane Keeping Assist Speed limit & traffic sign recognition and recommendation Puncture repair kit – includes 12V compressor, sealant and storage box Tyre under-inflation monitoring and detection (indirect)	Rear Cross Traffic Alert (RCTA)	O+	0+
Lane Keeping Assist Speed limit & traffic sign recognition and recommendation Puncture repair kit – includes 12V compressor, sealant and storage box Tyre under-inflation monitoring and detection (indirect)	Driver Attention Alert (DAA3)	•	•
Speed limit & traffic sign recognition and recommendation Puncture repair kit – includes 12V compressor, sealant and storage box Tyre under-inflation monitoring and detection (indirect)	Highway Assist 2.0 [with Semi-Automatic Lane Change (SALC) and Recommended Speed Adaptation (A-ISA)]	-	0+
Puncture repair kit – includes 12V compressor, sealant and storage box Tyre under-inflation monitoring and detection (indirect)	Lane Keeping Assist	•	•
Tyre under-inflation monitoring and detection (indirect)	Speed limit & traffic sign recognition and recommendation	•	•
	Puncture repair kit – includes 12V compressor, sealant and storage box	•	•
Exterior temperature indicator with ice warning	Tyre under-inflation monitoring and detection (indirect)	•	•
	Exterior temperature indicator with ice warning	•	•

NEW PEUGEOT 5008 EQUIPMENT (2/5)

KEY:

STANDARD

O OPTIONAL

- IINIAVAII ARI E





-	
LLIDE	GT

IRE	GT

- UNAVAILABLE	ALLURE	GT
COMFORT AND CONVENIENCE		
Air conditioning	•	•
Cabin (HE) high efficiency filter (removes up to 92% of particles & 98% of mould & bacteria)	•	•
Clean Cabin — optimised cabin air quality management system	-	O+
Quick launch cabin heating/cooling function – also linked to heated steering wheel and heated and ventilated seats when specified	•	•
Tri-Zone Climate Control with rear air vents and additional rear blower	•	•
Cabin thermal pre-conditioning (activated in vehicle or via remote services) (ELECTRIC only)	•	•
Heat Pump (ELECTRIC only)	0	0
PEUGEOT Open & Go (Proximity Keyless Entry with Push Button Start)	•	•
Electric parking brake	•	•
Electric power steering with reach and rake manually adjustable steering column	•	•
Manual gear changes via steering mounted paddles (HYBRID only)	•	•
Enhanced 3 stage regenerative braking via steering wheel mounted paddles (ELECTRIC only)	•	•
Driving mode selector with configurable ambient lighting – Eco / Normal / Sport	•	•
Electrochrome rear view mirror	•	•
PEUGEOT i-Cockpit®: 21"" HD panoramic curved display incorporating instrument panel and touchscreen with 3-colour themes	•	•
PEUGEOT i-Cockpit®: Compact split leather multifunction steering wheel with gloss black and satin chrome detailing	•	_
PEUGEOT i-Cockpit®: Compact heated multifunction steering wheel finished in full grain leather with coloured stitching, gloss black and satin chrome detailing	O+	_
PEUGEOT i-Cockpit®: Compact heated multifunction steering wheel finished in full grain leather with 'Iced Clay' stitching, gloss black and satin chrome detailing & 'GT' badge	_	•
Multifunction trip computer	•	•
"Arch" design central console with concealed storage	•	•
Central front armrest with ventilated storage compartment and LED lighting	•	•
Grab handles (x4), dampened and retractable	•	•

O+ Available as part of an Option Pack

 $\hbox{*} Additional\ terms\ and\ conditions\ apply\ to\ connected\ services,$ including customer acceptance of location sharing prior to activation.

 ${}^{\wedge}\mathsf{Subject}\ \mathsf{to}\ \mathsf{subscription}-\mathsf{after}\ \mathsf{you}\ \mathsf{have}\ \mathsf{taken}\ \mathsf{delivery}\ \mathsf{of}\ \mathsf{your}\ \mathsf{vehicle},$ please subscribe on: https://services-store.peugeot.co.uk/

*The e-Remote Control service is only available via the MyPEUGEOT app, and required to subscribe to the service (free of charge)





and required to subscribe to the service (free of charge)	ALLURE	GI
Acoustic windscreen	•	•
Flat blade wipers with 'magic wash' integrated nozzles	•	•
Laminated and acoustic front windows	_	0+
Electric Windows Front & Rear with 'one touch'	•	•
Manual window blinds for 2nd Row	–	•
Door Mirrors – electric adjustment, heated, power folding, welcome lighting and integrated LED indicators	•	•
Door Mirrors with Reverse Gear indexing and Blind Spot Monitoring indicator	0+	0+
Dark tinted privacy glass for rear doors, tailgate and quarter windows	•	•
Tailgate with heated rear window	•	•
Handsfree Smart Electric Tailgate (foot operated)	-	•
Rear Wipers	•	•
Rear Parking Sensors	•	•
Front Parking Sensors	O+	•
Reversing Camera with camera washing function	•	•
360° HD Cameras (1x front, 1x rear & 2x door mirror)	O+	0+
Flank Guard Protection	O+	0+
11kW tri-phase on-board charger (ELECTRIC only)	•	•
Mode 3 type 2 cable for wall box charging (ELECTRIC)	•	•
Mode 2 cable for domestic socket charging (PLUG-IN HYBRID)	•	•
Remote charge management via My PEUGEOT App (ELECTRIC & PLUG-IN HYBRID)	•	•
PEUGEOT e-Remote Control*^ – vehicle charging and cabin pre-conditioning (ELECTRIC)	•	•
2x Keys (lock, unlock, boot release functions with concealed key)	•	•
3x 12V sockets (Cabin front & rear and boot – all compatible with tyre inflation compressor)	•	•

NEW PEUGEOT 5008 EQUIPMENT (3/5)

KEY:

STANDARD

O OPTIONAL





	6
LURE	GT

\circ	
GT	

O+ Available as part	of an Option Pack

 $\hbox{\tt **Additional terms and conditions apply to connected services,}\\$ including customer acceptance of location sharing prior to activation. Subject to subscription – for renewal, terms and conditions, and any other details about Connected Navigation services, visit: https://services-store.peugeot.co.uk





AAGD: Aktion für Gegunder Dücken seal of approval (ALLIJDE: Driver only, GT: Driver & Day

\sim τ
GT

AGR: Aktion für Gesunder Rücken seal of approval. (ALLURE: Driver only, GT: Driver & Passenger)	ALLURE	GT
2nd Row central armrest with two cupholders and smartphone holder	_	•
Luggage cover	•	•
2nd Row seats with 60/40 base and 40/20/40 folding backrest and 'Easy Access' to 3rd Row (2nd Row seats manual sliding & tilting and backrest reclining)	•	•
3rd Row seats with one-piece fixed base and 50/50 folding backrest	•	•
Interior door handles with chrome finish	•	•
Dynamic front seats, height adjustable	•	•
Seating: 'Uziris' & 'Irize' embossed fabric with Quartz stitching and leather effect trim	•	_
Seating: Alcantara® with leather effect seat trim	_	•
Driver seat lumbar manual adjustment	_	•
Heated front seats (* in conjunction with Perforated Leather Seat 4HFX)	O*	•
Heated rear seats (* in conjunction with Perforated Leather Seat 4HFX)	_	O*
Front seats – 10-way powered, ventilated, with massage function and adaptive bolsters (* in conjunction with Perforated Leather Seat 4HFX)	-	O*
Black Perforated AGR [^] Leather seats with 'Driver & Passenger Seat Pack 11'	0	_
Black Perforated AGR [^] Leather seats with 'Driver & Passenger Seat Pack 13'	-	0
Luxury front and rear carpet mats with 'Iced Clay' stitching and 'GT' logo	-	•
Stainless steel 'PEUGEOT' door sill trims	_	•
Boot with under-floor storage and with 4x luggage tie-down rings and 2x bag hooks	•	•
Boot with roll-up awning	•	•
Interior ambience 'Mistral' black pillars and headlining	•	•

INTERIOR FEATURES Driver pedals with aluminium finish Driver footrest Textile Decor for dashboard, door panels and central console arch 'Graphene' carbon effect dashboard and front door panel 'alcove' décor Aluminium printed dashboard and front door panel 'alcove' décor 'e-Toggle' compact gear selector mounted on dashboard 8-colour ambient lighting (under panoramic display, central console & sunroof if specified) Ambient lighting linked to Drive Mode 8-colour extended ambient lighting (under panoramic display, central console, sunroof if specified, across dashboard, & front and rear door panels) LED front and rear roof lighting	•	•
Driver footrest Textile Decor for dashboard, door panels and central console arch 'Graphene' carbon effect dashboard and front door panel 'alcove' décor Aluminium printed dashboard and front door panel 'alcove' décor 'e-Toggle' compact gear selector mounted on dashboard 8-colour ambient lighting (under panoramic display, central console & sunroof if specified) Ambient lighting linked to Drive Mode 8-colour extended ambient lighting (under panoramic display, central console, sunroof if specified, across dashboard, & front and rear door panels) LED front and rear roof lighting	•	•
Textile Decor for dashboard, door panels and central console arch 'Graphene' carbon effect dashboard and front door panel 'alcove' décor Aluminium printed dashboard and front door panel 'alcove' décor 'e-Toggle' compact gear selector mounted on dashboard 8-colour ambient lighting (under panoramic display, central console & sunroof if specified) Ambient lighting linked to Drive Mode 8-colour extended ambient lighting (under panoramic display, central console, sunroof if specified, across dashboard, & front and rear door panels) LED front and rear roof lighting	•	•
'Graphene' carbon effect dashboard and front door panel 'alcove' décor Aluminium printed dashboard and front door panel 'alcove' décor 'e-Toggle' compact gear selector mounted on dashboard 8-colour ambient lighting (under panoramic display, central console & sunroof if specified) Ambient lighting linked to Drive Mode 8-colour extended ambient lighting (under panoramic display, central console, sunroof if specified, across dashboard, & front and rear door panels) LED front and rear roof lighting		
Aluminium printed dashboard and front door panel 'alcove' décor 'e-Toggle' compact gear selector mounted on dashboard 8-colour ambient lighting (under panoramic display, central console & sunroof if specified) Ambient lighting linked to Drive Mode 8-colour extended ambient lighting (under panoramic display, central console, sunroof if specified, across dashboard, & front and rear door panels) LED front and rear roof lighting	•	•
'e-Toggle' compact gear selector mounted on dashboard 8-colour ambient lighting (under panoramic display, central console & sunroof if specified) Ambient lighting linked to Drive Mode 8-colour extended ambient lighting (under panoramic display, central console, sunroof if specified, across dashboard, & front and rear door panels) LED front and rear roof lighting	•	_
8-colour ambient lighting (under panoramic display, central console & sunroof if specified) Ambient lighting linked to Drive Mode 8-colour extended ambient lighting (under panoramic display, central console, sunroof if specified, across dashboard, & front and rear door panels) LED front and rear roof lighting	_	•
Ambient lighting linked to Drive Mode 8-colour extended ambient lighting (under panoramic display, central console, sunroof if specified, across dashboard, & front and rear door panels) LED front and rear roof lighting	•	•
8-colour extended ambient lighting (under panoramic display, central console, sunroof if specified, across dashboard, & front and rear door panels) LED front and rear roof lighting	•	•
across dashboard, & front and rear door panels) LED front and rear roof lighting	•	•
	_	•
LED footwell lighting	•	•
	•	•
LED Illuminated driver and passenger concealed sunvisor mirrors	•	•
LED boot lighting	•	•
Glasses storage box, roof mounted	•	•
Electrochrome Rear View Mirror	•	_
Frameless Electrochrome Rear View Mirror	-	•
Glovebox with LED lighting	•	•
Centre console with open storage place & twin cup holders	•	_
Centre console with closed storage place & twin cup holders	_	•

NEW PEUGEOT 5008 EQUIPMENT (4/5)

19" 'Yari' diamond cut alloy wheels (HYBRID only)

19" 'Fuji' diamond cut alloy wheels (ELECTRIC only)

20" 'Yosemite' diamond cut alloy wheels (ELECTRIC only)

Roofline, lower front bumper and rear bumper trims in Meteor Grey

'5008' model designation badges front and rear in Basalt Grey

'HYBRID' rear badging in Basalt Grey (HYBRID only)

KEY:

STANDARD

EXTERIOR FEATURES

Body coloured front grille

'Gloss black roof rails

Body coloured exterior door handles

Body coloured roof and rear spoiler

'Black Diamond' roof and rear spoiler

O OPTIONAL





ALLURE





GT	0
•	_
0	
•	
•	
•	
_	
•	
•	
•	
•	
•	





O+ Available as part of an Option Pack

	D	

Metallic paint – Ingaro Blue	•	•
'Orbital' black door mirrors	•	•
Gloss black B-Pillar	•	•
Gloss back connecting strip between rear lights	•	•
Lower door claddings & wheel arch protection	•	•
'Gloss Black' lower door claddings & widened wheel arches (ELECTRIC only)	_	•
PEUGEOT shield on front wings	_	•
Panoramic Split Opening Spoiler Sunroof – tinted with one touch control, electric retractable interior blind and 8-colour ambient lighting	0	O+
Tow bar: manually retractable with 13-pin harness and TSM (trailer sway mitigation) system	0	0

NEW PEUGEOT 5008 EQUIPMENT (5/5)

PEUGEOT Smartbeam – High Beam Assist

KEY:

STANDARD

O OPTIONAL





0+



LUDE	GT		

IGHTING AND VISIBILITY	
utomatic headlamp activation	•
utomatic windscreen wiper activation with interval wiping intensity control	•
ED exterior lighting	•
EUGEOT '3-claw' signature front and rear daytime running lights (DRLs)	•
CO LED Headlights and front and rear signature daytime running lights	_
ixel LED Technology headlights with adaptive high beam assist —	•
ED rear lights with PEUGEOT 'Claw effect' daytime running light signature —	•
ED 3D PEUGEOT signature 'Claw Effect' lights (with daylight function and sequential 'welcome sequence' pon unlocking the vehicle)	•

O+ Available as part of an Option Pack

- *Additional terms and conditions apply to connected services, including customer acceptance of location sharing prior to activation.
- ^Subject to subscription after you have taken delivery of your vehicle, please subscribe on: https://services-store.peugeot.co.uk/
- *The e-Remote Control service is only available via the MyPEUGEOT app, and required to subscribe to the service (free of charge)





ALLURE

GT

IN CAR ENTERTAINMENT

PEUGEOT i-Connect® Adv	anced:

- HD fully customisable touch screen
- Connected navigation** with TomTom Live Updates & Speedcam alerts (6-months subscription included) and 'Over The Air' map updates
- DAB (Digital Audio Broadcasting) Radio
- AM/FM bi-tuner
- Wireless MirrorScreen (Apple CarPlay & Android Auto)
- Bluetooth with two microphones (connect up to 2 phones)
- Voice recognition with "OK PEUGEOT" command using natural language
- Driver profile setting (up to 8 available)
- USB-C Sockets (1x Data/Charge at Front & 2x Charge at Rear)
- 6 Speakers (2 front tweeters, 2 front door speakers & 2 rear door speakers)

Smartphone Wireless Charger (15 Watts) with status light and ambient lighting

Customisable virtual 'i-Toggle' display (10 i-Toggles available plus Home button)

•

TECHNICAL SPECIFICATION (1/5)

KEY:

STANDARD

UNAVAILABLE

ELECTRIC

ELECTRIC 73 kWh 210

ELECTRIC MOTOR & BATTERY

Maximum power hp (kW)	210 (157) from 3935 to 14000 rpm
Maximum torque lb/ft (Nm @ RPM)	254 (345) @ 250 to 4370 rpm
Battery Capacity (kWh)	73
Electric Motor Technology	Synchronous with permanent magnet
Battery Technology	Lithium-ion
Battery Voltage	400V
Battery Warranty	8 years or 100,000 miles for 70% of capacity
CITY Electric Range WLTP (miles)	319 - 416
COMBINED Electric Range WLTP (miles)	258 - 339
Charging Time from 20% to 80% with 11kW supply – Standard cable (Mode 3 Type 2)	4Н
Regenerative Braking Modes	Low, Moderate, Enhanced (Steering Wheel Paddle controlled)
On-board Charger (kW)	11kW Tri-phase
DC Maximum Capacity (kW Max)	160
Charging time DC Super Charger (minutes) – 20%-80%	30

TRANSMISSION

Туре	Single-speed automatic gearbox	
Ratio	9,77	

The fuel consumption achieved, and CO2 produced, in real world conditions will depend upon a number of factors including, but not limited to: the accessories fitted (pre and post registration); variations in weather; driving styles and vehicle load. The WLTP (Worldwide Harmonised Light Vehicles Test Procedure) is used to measure fuel consumption and CO2 figures.

Figures shown are for comparison purposes and should only be compared to the fuel consumption and CO2 values of other cars tested to the same technical standard.

^ 'LOW': Low speed city driving, representative of city centre driving, maximum 35mph.

^^ 'MEDIUM': Medium speed town driving, representative of town or suburban driving, maximum 50mph.

 $^{\wedge\wedge}$ 'HIGH': High speed rural driving, representative of A-road or dual carriageway driving, maximum 60mph.

 Λ^* 'EXTRA HIGH': Extra High speed motorway driving, representative of a typical European motorway, maximum 81mph.

^*^ 'COMBINED': A mixed journey average of all elements.



TECHNICAL SPECIFICATION (2/5)

KEY:

● STANDARD

UNAVAILABLE

ELECTRIC

ELECTRIC 73 kWh 210

Front suspension Independent wheels – Pseudo MacPherson axle, coil springs and integrated hydraulic dampers Rear suspension Independent wheels – Multi-link axle, hydraulic dampers Size – 19" tyres 235/55 R19 105V Michelin e-Primacy Class A+ Size – 20" tyres 235/50 R20 104V Michelin e-Primacy Class A+ Turning diameter between pavements (m) 11.2

BRAKES

Front and rear discs Front 365x37mm / Rear 356x26mm

PERFORMANCE

Maximum speed (mph) 106
Acceleration 0-62 mph driver only (sec) 9.7

VEHICLE WEIGHT INFORMATION (KG)

Gross vehicle weight	2,900
Mass in service	2,351
Kerb weight	2,218
Maximum braked trailer weight -12% Slope	1,000 kg

SERVICE SCHEDULE

Initial Operation 8,000 miles/ 1 year, first scheduled service 16,000 miles/ 2 years, then every 16,000 miles/ 2 years thereafter

INSURANCE CODES

Allure	TBC
GT	TBC

The fuel consumption achieved, and CO2 produced, in real world conditions will depend upon a number of factors including, but not limited to: the accessories fitted (pre and post registration); variations in weather; driving styles and vehicle load. The WLTP (Worldwide Harmonised Light Vehicles Test Procedure) is used to measure fuel consumption and CO2 figures.

Figures shown are for comparison purposes and should only be compared to the fuel consumption and CO2 values of other cars tested to the same technical standard.

^ 'LOW': Low speed city driving, representative of city centre driving, maximum 35mph.

 $^{\wedge}$ 'MEDIUM': Medium speed town driving, representative of town or suburban driving, maximum 50mph.

 $^{\wedge \wedge}$ 'HIGH': High speed rural driving, representative of A-road or dual carriageway driving, maximum 60mph.

 * 'EXTRA HIGH': Extra High speed motorway driving, representative of a typical European motorway, maximum 81mph.

 $^{\wedge * \wedge}$ 'COMBINED': A mixed journey average of all elements.



NEW PEUGEOT 5008TECHNICAL SPECIFICATION (3/5)

Number of gears

KEY:	HYBRID	PLUG-IN HYBRID
— UNAVAILABLE	HYBRID 136 e-DSC6 6-speed Dual Shift Clutch Automatic Transmission	PLUG-IN HYBRID 195 e-DSC7 7-speed Dual Shift Clutch Automatic Transmission
PETROL ENGINE		
Cubic capacity (cc)	1199	1598
Maximum power hp (kW) @ RPM	136 (100) @ 5500	150 (110) @ 5500
Maximum torque lb/ft (Nm) @ RPM	170 (230) @ 1750	221 (300) @ 1750
Injection Type	Direct	Direct
Service Interval	16,000 miles or 1 year	16,000 miles or 1 year
ELECTRIC MOTOR		
Electric motor (integrated with the e-DSC gearbox)	1 at the front	1 at the front
Battery Voltage (V)	48	360
Maximum power hp (kW) @ RPM	22 (16) @ 4264	125 (92) @ 9000
Maximum torque lb/ft (Nm) @ RPM	37 (51) @ 750 => 2499	87 (118) @ 300 to 7,320
Electric Motor Technology	_	Synchronous with permanent magnet
Battery Technology	Li-ion	Li-ion
Battery Warranty	8 year traction battery warranty	8 year traction battery warranty
Battery Capacity (kWh)	0.9	21
CITY Electric Range WLTP (miles)	_	50-64
COMBINED Electric Range WLTP (miles)	-	39-55
On-board Charger (kW)	-	3.7
Charging Time from 0 to 100% with 3.7kW supply – standard cable (Mode 3 Type 2)	_	5H30
ENGINE & ELECTRIC MOTOR COMBINED		
Maximum power hp (kW)	_	195 (143)
Maximum torque lb/ft (Nm)	-	258 (350)
TRANSMISSION		
Туре	Automatic, Front wheel drive	Automatic, Front wheel drive

The fuel consumption achieved, and CO2 produced, in real world conditions will depend upon a number of factors including, but not limited to: the accessories fitted (pre and post registration); variations in weather; driving styles and vehicle load. The WLTP (Worldwide Harmonised Light Vehicles Test Procedure) is used to measure fuel consumption and CO2 figures.

Figures shown are for comparison purposes and should only be compared to the fuel consumption and CO2 values of other cars tested to the same technical standard.

^ 'LOW': Low speed city driving, representative of city centre driving, maximum 35mph.

^^ 'MEDIUM': Medium speed town driving, representative of town or suburban driving, maximum 50mph.

^^^ 'HIGH': High speed rural driving, representative of A-road or dual carriageway driving, maximum 60mph.

 $^{\Lambda\star}$ 'EXTRA HIGH': Extra High speed motorway driving, representative of a typical European motorway, maximum 81mph.

^*^ 'COMBINED': A mixed journey average of all elements.



NEW PEUGEOT 5008 TECHNICAL SPECIFICATION (4/5)

KEY:	HYBRID	PLUG-IN HYBRID
- UNAVAILABLE	HYBRID 136 e-DSC6 6-speed Dual Shift Clutch Automatic Transmission	PLUG-IN HYBRID 195 e-DSC7 7-speed Dual Shift Clutch Automatic Transmission
FUEL CONSUMPTION AND EMISSIONS (WLTP V. High - V. Low Fuel (Consumption)	
Fuel Consumption: Low MPG (litres/100km) ^	48.6 (5.8) - 55.8 (5.1)	TBC
Fuel Consumption: Medium MPG (litres/100km) ^^	46.7 (6.0) - 56.6 (5.0)	TBC
Fuel Consumption: High MPG (litres/100km) ^^^	51.0 (5.5) - 60.1 (4.7)	TBC
Fuel Consumption: Extra High MPG (litres/100km) ^*	38.3 (7.4) - 44.7 (6.3)	TBC
Fuel Consumption: Combined MPG (litres/100km) ^**	44.6 (6.3) - 52.5 (5.4)	212.7 (1.3) - 356.2 (0.8)
Carbon Dioxide (CO2) emissions Combined (g/km)	122 - 143	18 - 30
PERFORMANCE INFORMATION (Driver Only)		
Maximum speed (mph)	123	137
Acceleration 0-62 mph driver only (sec)	11.3	8.3
VEHICLE WEIGHT INFORMATION (KG)		
Gross vehicle weight	2,350	2,700
Mass in service	1,822	2,174
Kerb weight	1,705	2,048
Gross train weight	3,100	4,000
Maximum braked trailer weight	750	1,300
Maximum tow ball weight	80	80
REGULATED EMISSIONS		
Carbon monoxide (mg/km)	343.1	202.4
Total hydrocarbons (mg/km)	20.2	25
Nitrogen Oxides (mg/km)	28.2	4.3
Particulate Matter (mg/km)	0.31	0.08

The fuel consumption achieved, and CO2 produced, in real world conditions will depend upon a number of factors including, but not limited to: the accessories fitted (pre and post registration); variations in weather; driving styles and vehicle load. The WLTP (Worldwide Harmonised Light Vehicles Test Procedure) is used to measure fuel consumption and CO2 figures.

Figures shown are for comparison purposes and should only be compared to the fuel consumption and CO2 values of other cars tested to the same technical standard.

^ 'LOW': Low speed city driving, representative of city centre driving, maximum 35mph.

^^ 'MEDIUM': Medium speed town driving, representative of town or suburban driving, maximum 50mph.

 $^{\wedge\wedge}$ 'HIGH': High speed rural driving, representative of A-road or dual carriageway driving, maximum 60mph.

 $^{\Lambda*}$ 'EXTRA HIGH': Extra High speed motorway driving, representative of a typical European motorway, maximum 81mph.

^*^ 'COMBINED': A mixed journey average of all elements.



NEW PEUGEOT 5008TECHNICAL SPECIFICATION (5/5)

KEY:	HYBRID	PLUG-IN HYBRID
UNAVAILABLE	HYBRID 136 e-DSC6 6-speed Dual Shift Clutch Automatic Transmission	PLUG-IN HYBRID 195 e-DSC7 7-speed Dual Shift Clutch Automatic Transmission
BRAKES		
Front and rear discs	Front 330x30 mm / Rear 330x14 mm	Front 365x37 mm / Rear 356x26 mm
FUEL		
Capacity (litres)	55	60
SUSPENSION AND TYRES		
Front suspension	Pseudo MacPherson	Pseudo MacPherson
Rear suspension	Twist-Beam Axle	Multi-link axle
Size – 19" tyres	225/55 R19 103V — Michelin e-Primacy Class A	235/55 R19 105V Michelin e-Primacy Class A+
Size – 20" tyres	-	235/50 R20 104V Michelin e-Primacy Class A+
SERVICE SCHEDULE		
Interval	Annual / 16,000 miles whichever comes first	Annual / 16,000 miles whichever comes first
INSURANCE CODES		
Allure	TBC	TBC
GT	TBC	TBC

The fuel consumption achieved, and CO2 produced, in real world conditions will depend upon a number of factors including, but not limited to: the accessories fitted (pre and post registration); variations in weather; driving styles and vehicle load. The WLTP (Worldwide Harmonised Light Vehicles Test Procedure) is used to measure fuel consumption and CO2 figures.

Figures shown are for comparison purposes and should only be compared to the fuel consumption and CO2 values of other cars tested to the same technical standard.

^ 'LOW': Low speed city driving, representative of city centre driving, maximum 35mph.

^^ 'MEDIUM': Medium speed town driving, representative of town or suburban driving, maximum 50mph.

^^^ 'HIGH': High speed rural driving, representative of A-road or dual carriageway driving, maximum 60mph.

^* 'EXTRA HIGH': Extra High speed motorway driving, representative of a typical European motorway, maximum 81mph.

^*^ 'COMBINED': A mixed journey average of all elements.



NEW PEUGEOT 5008DIMENSIONS


EXTERNAL DIMENSIONS	
Length (mm)	4791
Width (mm) — excl. door mirrors	1895
Height (mm)	1694
Wheelbase (mm)	2901
Front / rear overhang (mm)	940 / 950
Front / rear track width (mm)	1630 / 1636

EXTERNAL DIMENSIONS FOR PARKING		
Width with front / rear doors open (mm)	3681 / 3794	
Width with door mirrors open / folded (mm)	2108 / 1934	


INTERNAL DIMENSIONS	
Number of seats	7
Front / 2nd / 3rd Row elbow room (mm)	1492.5 / 1465 / TBC
Front / 2nd / 3rd Row shoulder room (mm)	1452 / 1432 / TBC
Front / 2nd / 3rd Row head room (mm) — (figures in brackets are with sunroof fitted)	930 (878) / 905 (863) / TBC

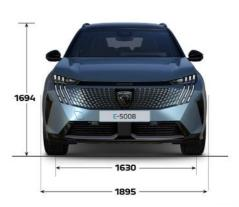
BOOT, STORAGE & FUEL TANK	
Length with 3rd Row seat folded down (mm)	1031
Width between wheel housings (mm)	422
Min. boot volume – with 3rd Row seat folded down / back up (litres)	916 / 348
Max. boot volume (litres)	2232
Fuel tank capacity HYBRID 136 / PLUG-IN HYBRID 195 (litres)	55 / 60















259 dm3 VDA 348 L



748 dm3 VDA 916 L



1815 dm3 VDA 2232 L

Α	738.5	F	930 / 878*
В	600	G	905 / 863*
C1	854	Н	469.6
D	876.7	I	463
E	422	J	1452
E1	1031	K	1492.5
E2	428	L	1432
E4	810	М	1465

*Standard Roof/Sun Roof

NEW PEUGEOT 5008SERVICE CONTRACTS

PEUGEOT OFFER TWO LEVELS OF SERVICE PLAN CONTRACTS

What's included:

- PEUGEOT Service Plans offer complete assurance that all your servicing costs will be completely covered for the duration of the plan
- We offer PEUGEOT Service Plans for up to five years with many mileage options
- One-off up front or monthly direct debit payment options available
- All packages are affordable and inflation proof, which means they will remain at a fixed cost for the duration of the plan.

Monthly price examples*:

New 5008 ELECTRIC & HYBRID 136 e-DSC6

36 Months / 30,000 Miles	48 Months / 40,000 Miles	60 Months / 50,000 Miles			
£18.71 per month	£23.21 per month	£22.03 per month			

New 5008 PLUG-IN HYBRID 195 e-DSC7

36 Months / 30,000 Miles	48 Months / 40,000 Miles	60 Months / 50,000 Miles
£22.44 per month	£27.85 per month	£26.44 per month

*Price examples based on a mileage of 10,000 per annum, include VAT and correct as of July 2024.

A PEUGEOT Service Plan can be purchased up to 12 months after registration date. The prices quoted above are indicative, for a bespoke quote please contact your local PEUGEOT Retailer. If the plan is taken out after the date of registration an additional payment will be required to cover this starting period.

Any normal wear and tear maintenance work such as replacement of tyres, brake pads, brake discs, clutches, shock absorbers, wipers, batteries, bulbs, silencer, exhausts and windscreens are excluded. Servicing must be carried out by a PEUGEOT Authorised Repairer in the UK. PEUGEOT Motor Company reserve the right to change, amend or withdraw this product at any time.



EXTENDED PEUGEOT ASSISTANCE*

What's included: Extension of your PEUGEOT Assistance Cover:

 Offers you the opportunity to extend PEUGEOT Assistance up to a further two years

Cover includes:

- · PEUGEOT Assistance from Home
- PEUGEOT Roadside Assistance
- PEUGEOT Recovery
- PEUGEOT Onward Travel
- PEUGEOT European Cover

*Excludes non-vehicle induced faults.

TO FIND OUT
ABOUT EXTENDING
YOUR PEUGEOT
ASSISTANCE COVER
CALL 0800 294 0294

NEW PEUGEOT 5008FURTHER INFORMATION

MANUFACTURERS RECOMMENDED RETAIL PRICE ON THE ROAD (INCLUDES THE FOLLOWING FROM 1ST JULY 2024)										
TAX BAND	CO ₂ (g/km)	FIRST YEAR VED	FIRST YEAR VED ALTERNATIVE FUEL	ANNUAL TAX PETROL & DIESEL	ANNUAL TAX ALTERNATIVE FUEL	FIRST REG FEE	DELIVERY CHARGE	VAT @ 20% ON DELIVERY	TOTAL OTR COSTS	TOTAL OTR COSTS ALTERNATIVE FUEL
A	0	£0.00	£0.00	£0.00	£0.00	£55.00	£750.00	£150.00	£955.00	£955.00
В	1-50	£10.00	£0.00	£190.00	£180.00	£55.00	£750.00	£150.00	£965.00	£955.00
С	51-75	£30.00	£20.00	£190.00	£180.00	£55.00	£750.00	£150.00	£985.00	£975.00
D	76-90	£135.00	£125.00	£190.00	£180.00	£55.00	£750.00	£150.00	£1,090.00	£1,080.00
E	91-100	£175.00	£165.00	£190.00	£180.00	£55.00	£750.00	£150.00	£1,130.00	£1,120.00
F	101-110	£195.00	£185.00	£190.00	£180.00	£55.00	£750.00	£150.00	£1,150.00	£1,140.00
G	111-130	£220.00	£210.00	£190.00	£180.00	£55.00	£750.00	£150.00	£1,175.00	£1,165.00
н	131-150	£270.00	£260.00	£190.00	£180.00	£55.00	£750.00	£150.00	£1,225.00	£1,215.00
I	151-170	£680.00	£670.00	£190.00	£180.00	£55.00	£750.00	£150.00	£1,635.00	£1,625.00
J	171-190	£1,095.00	£1,085.00	£190.00	£180.00	£55.00	£750.00	£150.00	£2,050.00	£2,040.00
К	191-225	£1,650.00	£1,640.00	£190.00	£180.00	£55.00	£750.00	£150.00	£2,605.00	£2,595.00
L	226-255	£2,340.00	£2,330.00	£190.00	£180.00	£55.00	£750.00	£150.00	£3,295.00	£3,285.00
М	OVER 255	£2,745.00	£2,735.00	£190.00	£180.00	£55.00	£750.00	£150.00	£3,700.00	£3,690.00

VAT is calculated at 20%. VAT is not applicable to cars sold in the Channel Islands.

Cars with a list price of over £40,000 at first registration will pay an additional rate of £410 per year on top of annual tax 'standard rate', for five years from the start of the second licence, before returning to the rates listed above. This supplement does not apply to electric vehicles.

PEUGEOT 3 YEARS OF WARRANTY

All vehicles first registered in the UK and purchased from a UK PEUGEOT Retailer benefit from a PEUGEOT 2 year unlimited mileage manufacturer's warranty and a free optional additional 1 year of warranty provided by the PEUGEOT Retail Network in the UK.

PEUGEOT ASSISTANCE

All new PEUGEOTs come with PEUGEOT Assistance, our breakdown assistance service.

PEUGEOT Assistance is available every minute of the day and night; 365 days of the year, for you and anyone else driving your PEUGEOT with your permission.

Click here for full details.

All information and prices correct at time of publication, but are subject to change at any time without prior notice (which may occur as a result of matters including, but not limited to, any changes in legislation and/or any changes by the government).

It is our policy to continually improve our vehicles in every way. To avoid any misunderstandings you are advised to check with your PEUGEOT Dealer the prices, specification (including colour), equipment, accessories and equipment relating to any PEUGEOT vehicle and the exact cost and availability prior to ordering.

Where a feature is described as an option in this publication it should be assumed that it is at extra cost unless specifically

Issued by Sales and Marketing, PEUGEOT Motor Company PLC, Pinley House, Sunbeam Way, Coventry CV3 1ND.

NEW PEUGEOT 5008 EXPLORE THE RANGE



NEW PEUGEOT 5008

Join us:

All information and prices correct at time of publication, but are subject to change at any time without prior notice (which may occur as a result of matters including, but not limited to, any changes in legislation and/or any changes by the government). It is our policy to continually improve our vehicles in every way. To avoid any misunderstandings you are advised to check with your PEUGEOT Retailer the prices, specification (including colour), equipment, accessories and equipment relating to any PEUGEOT vehicle and the exact cost and availability prior to ordering. Where a feature is described as an option in this publication it should be assumed that it is at extra cost unless specifically stated otherwise. Issued by Sales and Marketing, PEUGEOT Motor Company PLC, Pinley House, Sunbeam Way, Coventry CV3 1ND.

